ADMINISTRATIVE REPORT

TO: Planning & Development Committee

FROM: B. Newell, Chief Administrative Officer

DATE: April 18, 2019

RE: First Quarter, 2019 Activity Report – Development Services Department

For Information Only

Overview:

The Development Services Department comprises the functional areas of Planning, Building Inspection, Bylaw Enforcement, Heritage and Development Engineering.

PLANNING:

Q1 Activities

Regional Growth Strategy:

- Climate Projections Report: Pacific Climate Impacts Consortium continuing Climate projection modelling for Okanagan Basin. Project led by RDNO, with RDCO and RDOS in supporting role;
- > South Okanagan Regional Growth Strategy Overview P&D Committee report;
- > 2017 RGS Snapshot report presented to the Board in January, 2019;
- > RGS consistency Board report presented for a proposed 12 lot subdivision in Electoral Area "E".

Electoral Area Planning:


The following reports were prepared for consideration by the Planning and Development Committee:

- > Official Community Plan Bylaw Review Schedule;
- > Agricultural Land Commission Act Amendments Residential Dwellings;
- Board of Variance Overview;
- > Cannabis Production Facilities, Electoral Area Zoning Bylaw Amendment;
- Overview of OBWB/Provincial "1.0 Hectare Policy" for Grant Funding;
- > Accessory Dwelling Unit ("carriage house") Review; and
- > Foreshore (Docks and Moorage) Regulations.

The following reports were prepared for consideration by the Board:

- 6 Official Community Plan and/or Zoning Bylaw Amendments*;
- > 7 Development Variance Permits;
- > 1 Temporary Use Permits;
- 4 Agriculture Land Commission Referrals;
- ➤ Letters of Concurrence (Telus), Electoral Area "E"; and
- Official Community Plan Review

*may include multiple readings of same amendment bylaw(s)





- > 7 Development Permits (i.e. Environmentally Sensitive, Watercourse, etc.) were issued under delegated authority.
- > 7 Advisory Planning Commission (APC) Meetings were scheduled.
- > 2 Public Information Meetings for Bylaw Amendments or Temporary Use Permits were scheduled.
- > 2 Public Hearings were scheduled.
- > The following Development Permits were approved:

Environmentally Sentitive Development Permits

	"A"	"B"	"C"	"D"	"E"	"F"	"G"	"H"	"I"	Total
Development (i.e. construction)	1	n/a	-	-	1	-	n/a	-	2	4
Land Alteration	-	n/a	-	-	-	-	n/a	-	-	-
Subdivision	-	n/a	-	-	-	-	n/a	-	-	-
1 st Quarter Total (2019)	1	n/a	-	-	1	*	n/a	-	1	4

Watercourse Development Permits

	"A"	"B"	"C"	"D"	"E"	"F"	"G"	"H"	"l"	Total
Development (i.e. construction)	2	n/a	-	1	-	-	n/a	-	ı	3
Land Alteration	-	n/a	-	-	-	-	n/a	-	-	-
Subdivision	-	n/a	-	-	-	-	n/a	-	-	-
1 st Quarter Total (2019)	2	n/a	-	1	-	-	n/a	-	1	3

- > A total of 3 Liquor License referral for Lounge and Special Event Area Applications:
 - Nighthawk Vineyards ("I")
 - Therapy Vineyards Ltd. ("E"); and
 - ❖ Desert Hills Estate Windery ("C").
- > The following represents the subdivision referrals that were received from the Ministry of Transportation and Infrastructure (MoTI):

Subdivisions Referrals Received: January 1, 2019 to March 31, 2019

	Α	В	С	D	E	F	G	Н	ı	Total
Fee Simple	1	-	-	-	-	-	-	-	-	-
Bare Land Strata	1	1	-	1	-	-	1	-	-	-
Conventional	1	-	-	-	1	-	1	3	-	5
Road Closure	-	-	-	-	-	-	-	1	-	1
Year to Date	1	-	-	1	1	-	1	4	-	6

- Provision of planning services to the Town of Oliver on a month-to-month basis. NOTE: the Town of Oliver has notified the Regional District of its intent to cancel their planning services contract. Currently, the Town is in the hiring process of a Manager of Development Services.
- Provision of planning services to the Village of Keremeos
- Provision of planning services to the Town of Princeton

Planned Activities for Q2 - 2019

- Review of 2017 amendments to the Environmentally Sensitive Development Permit Area Designation, Guidelines & Mapping.
- Continue work in support of South Okanagan Electoral Area Zoning Bylaw No. 2800 (i.e. Apex Zones, Small Holdings & Residential zones, etc.);
- Public consultation and adoption of amendment bylaw for Cannabis Production Facilities.
- Continue to provide planning services to the Town of Oliver, Village of Keremeos and Town of Princeton.

BUILDING INSPECTION:

Q1 Activities

- 135 permits were issued to March 31, 2019, compared to 99 which were issued to the same date in 2018 (see Attachment No. 2 for the annual summary of issued Building Permits).
- The new farm building provisions are currently undergoing public consultation with respect to draft Building Bylaw #2805, 2018.
- Active enforcement of Building bylaw violations continues. 13 files have been brought before the Board in Q1.
- Average timeline from application date to permit issuance is 23 days.

Planned Activities for Q2 – 2019

• Public consultation completion, review and adoption of Building Bylaw #2805, 2018.

BYLAW ENFORCEMENT:

Q1 Activities

- Schedules updated for the Bylaw Notice Enforcement Bylaw
- Review of the Animal Control level of Service for contributing Electoral Areas. Implementation of revised Animal Control service.
- One Untidy/Unsightly bylaw contravention Board report presented for Electoral Area "I".

Planned Activities for Q2 - 2019

- · Continue to review internal processes to work towards standardizing and streamlining workflows
- Work with Legislative Services to develop processes for board hearings related to Untidy & Unsightly premises bylaw and Noise Bylaw

(see Attachment 3 for Summary of Bylaw Enforcement Complaints)

DEVELOPMENT ENGINEERING:

Q1 Activities

- Twin Lake Golf Course Resort development
 - Finalization of Water Monitoring Terms of Reference (requirement of 2nd reading)
- > Keremeos Building Permits Review:
 - Off-site infrastructure requirements for two Building Permits
- Keremeos Subdivisions:
 - Issued Preliminary Layout Review for S-2018-01
 - Draft Preliminary Layout Review for S-2018-02
- > Works and Services Bylaw Project: legal review of the "front-end" bylaw and a consultant is reviewing the technical specifications.

Planned Activities for Q2 – 2019

- Twin Lakes Golf Course Resort
 - Have community water and sewer designs at 80 percent complete
 - Draft Servicing Agreement(s) prior to scheduling public hearing for rezoning.
- Continue Works and Services Bylaw and Schedules preparation.
- Continue to provide development engineering services to the Village of Keremeos.
- Completing works and services reviews for referrals from Planning Services.

Respectfully Submitted

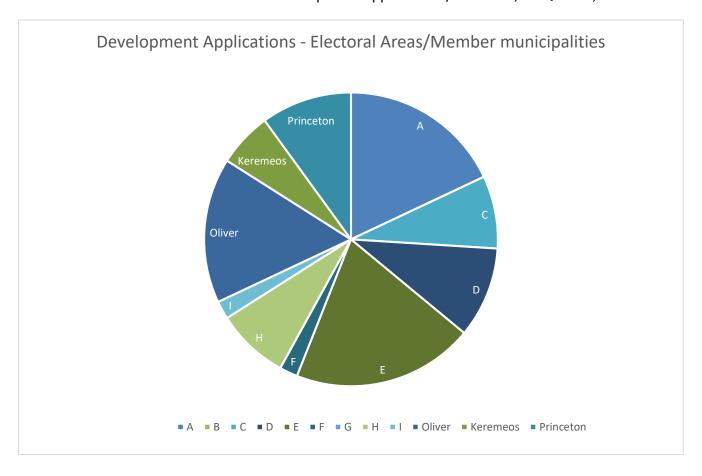
B. Dollevoet, General Manager, Development Services

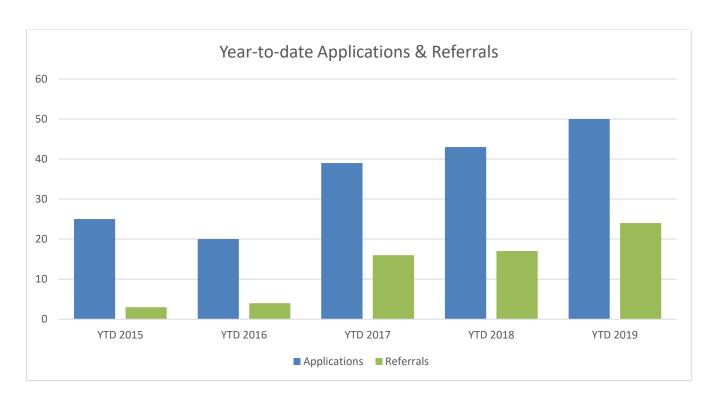
Attachments: No. 1 – Number of Development Applications / Referrals (1st Quarter)

No. 2 – Summary of Building Permits (1st Quarter)

No. 3 – Summary of Bylaw Enforcement Complaints (1st Quarter)

Attachment No. 1 - Number of Development Applications / Referrals, 1st Quarter, 2019





Attachment No. 2 – Summary of Building Permits Issued, 1^{st} Quarter 2019

REGIONAL DISTRICT OF OKANAGAN-SIMILKAMEEN SUMMARY OF BUILDING PERMITS FOR THE MONTH OF MARCH 2019

NUMBER OF PERMITS	ISSUED									
DESCRIPTION	Α	С	D	E	F	н	1	TOTAL	2019	2018
RENEWAL/DEFICIENCY		1						1	8	10
S.F.D.	1	1	1	4		2	2	11	24	18
MOBILE/MANU HOMES	1							1	9	11
CABINS/REC						1		1	1	1
SEMI-DETACHED, DUPLEX,										1
MULTI								0	0	1
DEMOLITION / MOVE	1	1	1					3	7	4
ACCESSORY USES	1	5	3	2	2	3	2	18	34	20
ADDITIONS / REPAIRS /										
PLUMBING	1	1		2	4	1		9	26	23
COMMERCIAL							1	1	5	8
INDUSTRIAL								0	0	0
FARM BUILDING										
EXEMPTION		1				1		2	5	3
INSTITUTIONAL								0	0	0
SOLID FUEL APPLIANCE								0	16	0
MONTHLY TOTAL	5	10	5	8	6	8	5	47	135	99
YEAR TO DATE 2019	12	23	19	22	10	21	28	135		
SAME MONTH 2018	6	7	11	8	4	4	0	40		
YEAR TO DATE 2018	16	19	21	22	7	14	0	99		
		İ								
DOLLAR VALUE OF PE	RMITS									
DESCRIPTION	Α	С	D	E	F	н	1	TOTAL	TOTAL YEAR	
RENEWAL/DEFICIENCY		\$1.000	_	_				\$1,000	\$146,500	
S.F.D.	\$348,185	\$335,400	\$344,760	\$1,207,697		\$301,390	\$193,865	\$2,731,297	\$7,174,825	-
MOBILE/MANU HOMES	\$131,760	\$555,400	Ş344,700	\$1,207,037		\$301,330	7155,005	\$131,760	\$1,129,655	
CABINS/REC	\$131,700					\$93,975		\$93,975	\$93,975	
SEMI-DETACHED, DUPLEX,						\$33,373		,,,,,,,	233,373	
MULTI								\$0	\$0	,
DEMOLITION / MOVE	\$1,000	\$1,000	\$1,000					\$3,000	\$7,000	-
ACCESSORY USES	\$57,120	\$210,040	\$136,890	\$37,310	\$116,979	\$147,040	\$80,720	\$786,099	\$1,583,514	
ADDITIONS / REPAIRS /			. ,				. ,	, ,		1
PLUMBING	\$14,000	\$94,400		\$119,800	\$89,710	\$5,760		\$323,670	\$1,799,468	,
COMMERCIAL							\$80,000	\$80,000	\$2,507,740	ı
INDUSTRIAL								\$0	\$0	d
FARM BUILDING										
EXEMPTION								\$0	\$0	
INSTITUTIONAL								\$0	\$0	4
SOLID FUEL APPLIANCE								\$0	\$16,000	4
MONTHLY TOTAL	\$552,065	\$641,840	\$482,650	\$1,364,807	\$206,689	\$548,165	\$354,585	\$4,150,801	\$14,458,676	,
YEAR TO DATE 2019	\$1,128,560	\$2,435,940	\$3,276,655	\$2,625,322	\$580,544	\$1,308,665	\$3,102,990	\$14,458,676		
SAME MONTH 2018	\$837,185	\$1,076,570	\$1,845,606	\$1,248,035	\$631,140	\$802,340	\$0	\$5,067,093		
YEAR TO DATE 2018	\$2,355,195	\$4,884,210	\$2,554,806	\$3,344,365	\$672,240	\$1,206,780	\$0	\$12,042,313		
BUILDING INSPECTION	REVENUE									
MONTH	2013	2014	2015	2016	2017	2018	2019			
JANUARY	\$15,847.48	\$8,965.60	\$17,905.98	\$38,090.55	\$39,602.01	\$55,887.27	\$30,704.46			
FEBRUARY	\$18,055.76	\$25,842.00	\$19,575.32	\$29,419.02	\$44,897.41	\$37,396.10	\$81,677.98			
MARCH	\$28,007.02	\$30,397.81	\$32,251.07	\$41,406.24	\$62,053.58	\$72,804.20	\$51,199.20			
APRIL	\$20,973.73	\$28,055.24	\$47,883.66	\$15,209.80	\$35,550.35	\$41,018.96	, , , , , ,			
MAY	\$43,054.17	\$47,678.54	\$34,819.01	\$88,336.89	\$335,459.36	\$61,771.86				1
JUNE	\$42,069.21	\$78,964.49	\$62,473.80	\$105,215.54	\$66,954.09	\$70,972.42				
JULY	\$46,889.56	\$48,610.54	\$93,218.43	\$70,891.24	\$95,394.43	\$71,463.33				_
AUGUST	\$35,669.63	\$41,182.51	\$59,620.80	\$73,568.01	\$47,165.53	\$42,822.93				
SEPTEMBER	\$24,607.81	\$68,044.72	\$121,384.59	\$102,226.37	\$90,566.53	\$45,924.16				-
OCTOBER	\$28,791.57	\$36,694.11	\$39,069.81	\$44,894.56	\$43,695.30	\$84,294.81				-
NOVEMBER	\$25,620.64	\$40,766.83	\$58,845.97	\$32,663.33	\$58,442.60	\$43,348.80				-
DECEMBER	\$16,484.32	\$39,792.14	\$40,132.41	\$29,147.95	\$41,432.10	\$32,698.12				-
		\$494,994.53			\$961,213.29	\$660,402.96	\$162 F01 C4			-
TOTAL	\$346,070.90	\$494,994.53	\$627,180.85	\$671,069.50	\$901,213.29	\$000,402.96	\$163,581.64			

Attachment No. 3 – Summary of Bylaw Enforcement Complaints, 1st Quarter

Attaci											1St Qua	ai tei	
	RE	GIONA							AMEE	V			
		SI	JMM/	ARY O	F BYL	AW IN	FRACT	IONS					
			1ST C	QUART	ER (J	AN-M	AR 20	19)					
COMPLAINTS RECE	IVED	Januar	y - Mar	ch 201	9								
DESCRIPTION	Α	В	С	D	E	F	G	Н	1	TOTAL	2019 YTD	2018	2018 YTD
LAND USE	0	0	1	1	0	0	0	1	1	4	4	2	2
ESDP	0	0	0	0	0	0	0	0	0	0	0	0	0
WDP	0	0	0	0	0	0	0	0	0	0	0	4	4
MULTIPLE	0	0	0	0	0	0	0	0	1	1	0	0	0
UNTIDY/UNSIGHTLY	0	0	1	0	1	0	0	0	0	2	2	0	0
BUILDING BYLAW	1	0	1	0	0	2	0	0	0	4	4	4	4
ANIMAL CONTROL	3	0	3	4	1	2	0	0	1	14	13	19	19
NOISE CONTROL	0	0	0	7	2	1	0	0	2	12	12	2	2
BURNING BYLAW	0	0	0	0	0	0	0	0	0	0	0	0	0
Totals	4	0	6	12	4	5	0	1	5	37	35	31	31
COMPLAINTS DESC	NVED.	larere:	m. RA-	u a la									
COMPLAINTS RESC					F	г		ш		TOTAL	2010 1/75	2010	2010 1/75
DESCRIPTION	Α 0	B	C 1	D	2	F A	G	Н	0		2019 YTD	2018	2018 YTD
ESDP	0	0	1	0	0	0	0	0	0	8	8	47 0	47 0
WDP	0	0	0	0	0	0	0	0	0	0	0	4	4
MULTIPLE	0	0	0	1	0	0	0	0	0	1	1	0	0
UNTIDY/UNSIGHTLY	0	0	0	1	0	0	0	0	0	1	1	19	19
BUILDING BYLAW	1	0	1	0	0	0	0	1	0	3	3	5	5
ANIMAL CONTROL	2	3	0	3	0	0	0	0	0	8	8	4	4
NOISE CONTROL	0	0	0	6	2	0	0	0	2	10	10	4	4
BURNING BYLAW	0	0	0	0	0	0	0	0	0	0	0	0	0
Totals	3	3	3	11	4	4	1	1	2	32	32	83	83
	_							_					
TOTAL ACTIVE COI	MDI AII	UTC											
DESCRIPTION			_	_ n	-	-	_			TOTAL			
LAND USE	A 5	B	C 1.5	D	E	F 9	G	H	I 7				
	0	0	15 0			0	0	3	_	52			
WDP	4	0	0	1 1	0	0	0	0	1	6			
MULTIPLE	0	0	1	0	0	0	0	1	2	4			
UNTIDY/UNSIGHTLY	0	0	5	8	3	2	3	5	2	28			
BUILDING BYLAW	0	0	1	1	0	1	0	3	2	8			
ANIMAL CONTROL	1	3	6	3	1	0	2	0	4	20			
NOISE CONTROL	0	0	0	4	1	0	0	0	0	5			
BURNING BYLAW	0	0	0	0	0	0	0	0	0	0			
Totals	_	3	28	27	9	12	6	12	19	126			
					_								
MILEAGE													
DESCRIPTION	Α	В	С	D	Е	F	G	Н	1	TOTAL	2019 YTD		
LAND USE	0	0	152	65	2	217	0	0	57	493	493		
ESDP	0	0	0	0	0	0	0	0	0	0	0		
WDP	0	0	0	0	0	0	0	0	0	0	0		
MULTIPLE	0	0	0	0	0	0	0	0	0	0	0		
UNTIDY/UNSIGHTLY	0	0	91	351	45	0	82	212	67	848	848		
ANIMAL CONTROL	393.5	0	537	521	68	76	39		830.5	2465	2465		
NOISE CONTROL	0	0	0	429	186	34	0	0	99	748	748		
BURNING BYLAW	0	0	0	0	0	0	0	0	0	0	0		
Totals	393.5	0	780	1366	301	327	121	212	1054	4554	4554		
YTD	393.5	0	780	1366	301	327	121	212	1054	4554			